**International Journal of Zoology and Applied Biosciences** Volume 4, Issue 1, pp: 5-10, 2019 https://doi.org/10.5281/zenodo.2546500

**Research Article** 

ISSN: 2455-9571



http://www.ijzab.com

Rishan

# ASSESSMENT OF FISH DIVERSITY OF HARSI RESERVOIR. MADHYA PRADESH, INDIA

# Nasrullah Ahad\* and R.J. Rao

School of Studies in Zoology, Jiwaji University, Gwalior, Madhya Pradesh-474011

Article History: Received 2<sup>nd</sup> January 2019; Accepted 14<sup>th</sup> January 2019; Published 21<sup>st</sup> January 2019

# ABSTRACT

The present study was conducted at Harsi Reservoir for a period of one year (Dec. 2016-Nov. 2017). The fishes were collected with the help of local fishermen by using various active and passive gears. During the course of study 52 species of fishes were identified belonging to seven orders, 17 families and 36 genera. As far as number of species contributed by different orders is concerned the most dominant orders was Cypriniformes (26 species), followed by Siluriformes (12 species), Perciformes (eight species), Osteoglossiformes and Synbrachiformes (two species each) and Clupeiformes and Beloniformes (one species each). As per IUCN (2018) out of 52 species, 40 species are of Least Concern (LC) category with a contribution of 76.92%, five species are Near Threatened (NT) with contribution of 9.62%, four species are Not Evaluated (NE) and contributed 7.69%, two species are Data Deficient (3.85%) and one species is Vulnerable with 1.92% contribution.

Keywords: Harsi Reservoir, Diversity, Fishes, Species, Gears.

# **INTRODUCTION**

Water is a prime and basic natural resource for all living organism and a precious natural asset. It is essential for sustaining all forms of life, food production and economic development for general well being; hence its use needs appropriate planning, development and management. Of all renewable resources of planet, water has the unique place (Vencatesan, 2007). Fish and other aquatic organisms live in water, thus it is no surprise that water quality determines to a great extant the presence and abundance of species in a particular aquatic environment (Piper et al., 1982). Freshwater fishes are one of the most threatened taxonomic groups (Darwall & Vie, 2005), Because of their high sensitivity to quantitative and qualitative alteration of aquatic habitats (Laffaille et al., 2005). As a result they are often used as bio-indicators for assessment of water quality (Osorio et al., 2014). Fish constitutes half of the total number of vertebrates in the world and they live in almost all conceivable habitats. Fishes are one of the most important elements in the economy of many nations as they have been a stable item in the diet of many people.

Several renowned workers studied the freshwater fishes of rivers, ponds, lakes, dams and reservoirs of the country. The fish fauna of Madhya Pradesh was studied by Hora, (1938 and 1940); Hora & Nair, (1941); Dubey & Mehra, (1959); Malviya, (1961); Paunikar et al., (2012); Sharma, (2007); Soni, (1960); Srivastava et al., (2008); Swarup, (1953) and others. In the present investigation period, an attempt has been made to explore the fish diversity of Harsi Reservoir and to assess the status of these fish species as per (CAMP, 1998) and (IUCN, 2018) red list

## MATERIALS AND METHODS

### Study area

The present study was conducted at Harsi Reservoir, Madhya Pradesh. It is constructed on Parwati River in 1935 (Started in 1925 and completed in 1935) by Gwalior state and is situated near Harsi village in Bhitarwar Tehsil, District Gwalior, Madhya Pradesh. It is approximately 95

\*Corresponding Author: Mr. Nasrullah Ahad, Research Scholar, School of Studies in Zoology, Jiwaji University, Gwalior, Madhya Pradesh-474011 Email: darnasrullah@gmail.com

km from Gwalior city at an altitude of 266 m from mean sea level and is lying partially in Narwar Tehsil of Shivpuri District. Geographically, the reservoir lies at  $077^{\circ}$  52' 59" to  $077^{\circ}$  55' 20" E longitude and  $25^{\circ}$  43' 20" to  $25^{\circ}$  47' 23" N

latitude. The catchment area of the Harsi Reservoir is approximately 1960 sq.km (at full reservoir level) with maximum length and width of 8.1 km and 3.8 km respectively (Figure 1).

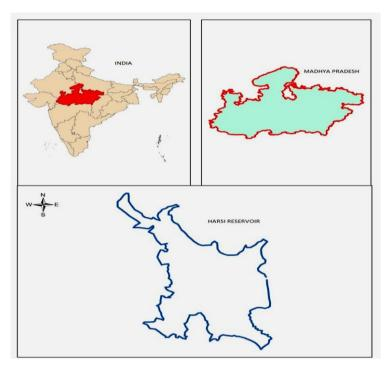


Figure 1. Map Showing Study Area, Harsi Reservoir.

#### **Collection and identification of fishes**

Fishes were collected from Harsi Reservoir on monthly basis with the help of local fishermen using a variety of active and passive gears such as scoop nets, drag nets, cast nets, gill nets and specially designed and fabricated net made of mosquito nets. Collections were also be made from the nearby local fish markets after gathering information on source of fishes. The collected fishes were identified with the help of standard keys given by Jayaram, (1999); Talwar, (1991) and (Srivastava, 1980).

#### **RESULTS AND DISCUSSION**

During the study period a total of 52 species of fishes belonging to seven orders, 17 families and 36 genera were recorded at Harsi Reservoir. On the basis of species richness and percentage composition the order Cypriniformes was most dominant (26 species), followed by Siluriformes (12 species), Perciformes (eight species), Osteoglossiformes and Synbrachiformes (two species each) and Clupeiformes and Beloniformes (one species each) (Table 1, Figure 2). The results were also supported by Rao et al., (2014) in their studies on the fish diversity of River Sarada, Visakhapatnam District, Andhra Pradesh, India. They recorded a total number of 66 fish species belonging to nine orders, 22 families and 38 genera. Order Cypriniformes was the most dominant with 26 species. Reddy & Parameshwar, (2015) investigated the ichthyofaunal diversity of Saralasagar Reservoir in Mahabubnagar district, Telangana, India and recorded 33 fish species belongs to seven orders, 22 genera of 13 families. Order Cypriniformes was most dominant group represented by 12 species.

Rao et al. (2014) described 66 fish species from River Sarada, Visakhapatnam, representing nine orders, 22 families and 38 genera. According to them as per IUCN (2018) three species belonged to Near Threatened category, three were Vulnerable, four were at Lower Risk near threatened, one species was Lower Risk least concern, 37 were Least Concern, 15 were Not Evaluated and three species were Data Deficient. In the present study as per IUCN (2018) out of 52 species found at Harsi Reservoir, 40 species are in Least Concern (LC) state with a contribution of 76.92%, five species are Near Threatened (NT) with contribution of 9.62%, four species are Not Evaluated (NE) and contributed 7.69%, two species are Data Deficient (3.85%) and one species is Vulnerable with 1.92% contribution (Table 1, Figure 3). Similarly as per CAMP (1998) out of 52 fish species found at Harsi Reservoir, 25 species are Low Risk near threatened (LRnt) with a contribution of 48.07%, 12 species are Not Evaluated (NE) with contribution of 23.07%, eight species are Vulnerable (VU) with 15.38% contribution, four species are of Low Risk least concern (LRlc) status with 7.69% contribution and three species are Endangered (EN) with 5.77% contribution (Table 1, Figure 4).

# Table 1. Systematic list of fishes of Harsi Reservoir.

Class	Order	Family	S.No.	Name of Fish	IUCN Status	CAM
	Osteoglossiformes	Notopteridae	1	Notopterus notopterus	LC	LRnt
	8	1	2	Chitala chitala	LC	LRnt
	Clupeiformes	Clupeidae	3	Gudusia chapra	LC	LRnt
	1	1	4	Catla catla	NE	VU
			5	Cirrhinus mrigala	LC	LRnt
			6	Cirrhinus reba	NE	VU
			7	Cyprinus carpio	VU	NE
			8	Ctenophryngodon idella	NE	NE
			9	Labeo gonius	LC	LRnt
			10	Labeo bata	LC	LRnt
			11	Labeo calbasu	LC	LRnt
			12	Labeo dyocheilus	LC	VU
Actinopterygii			13	Labeo rohita	LC	LRnt
			14	Labeo fimbriatus	LC	LRnt
		Cyprinidae	15	Osteobrama cotio	LC	LRnt
	Cypriniformes	Cyprinidue	16	Amblypharyngodon mola	LC	LRlc
			10	Puntius amphibius	DD	NE
			18	Puntius conchonius	LC	LRn
			19	Puntius sophore	LC	LRn
			20	Puntius ticto	LC	LRn
			20	Tor tor	NT	EN
			21	Rasbora daniconius	LC	NE
			22	Barilius bendelisis	LC	LRn
			23	Garra gotyla gotyla	LC	NE
			25	Salmostoma bacaila	LC	LRIC
			26	Salmosionia bacana Salmophasia balookee	LC	LRIC
			20 27	Salmophasia balookee Salmophasia novacula	LC	LRIC
		Cobitidae	28	Lepidocephalichthys	LC	NE
		Coolifidae	20	guntea	LC	INL
		Balitoridae	29	Acanthocobitis botia	LC	LRn
		Dantondae	30	Mystus cavasius	LC	LRn
			31	Mystus cuvastus Mystus bleekeri	LC	VU
		Bagridae	31	•	LC	NE
		Dagridae	32	Mystus tengara Sperata seenghala	LC	NE
			33 34	Rita rita	LC	LRn
		Sisoridae	34 35	Gagata sexualis	LC	NE
	Siluriformes	SISUITUAE		•	NT	VU
	Shumormes		36 37	Bagarius bagarius Ompok bimaculatus	NT	EN
		Silvaidoo	37	•		EN
		Siluridae		Ompok pabda	NT	
		Clariidaa	39 40	Wallago attu Clarias batrachus	NT LC	LRn
		Clariidae	40		LC	VU VU
	Daloniformera	Heteropneustidae Belonidae	41	Heteropneustes fossilis	LC	VU L Dm
	Beloniformes		42	Xenentodon cancila	LC	LRn
	Synbrachiformes	Mastacembelidae	43	Mastacembelus armatus	LC	NE L Davi
		Amboosidee	44	Mastacembelus pancalus	NE	LRn
		Ambassidae	45	Chanda nama	LC	NE
		NT 1' 1	46	Parambassis ranga	LC	NE
	<b>D</b>	Nandidae	47	Nandus nandus	LC	LRnt
	Perciformes	Gobiidae	48	Glossogobius giuris giuris	LC	LRn

Anabantidae	49	Anabas testudineus	DD	VU
	50	Channa (Ophiocephalus)	LC	LRnt
Channidae		punctata		
	51	Channa (Ophiocephalus)	LC	LRnt
		striata		
	52	Channa (Ophiocephalus)	LC	LRnt
		marulius		

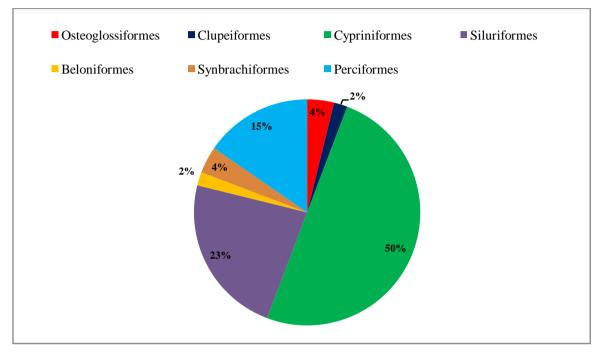


Figure 2. Order wise (%) fish species composition.

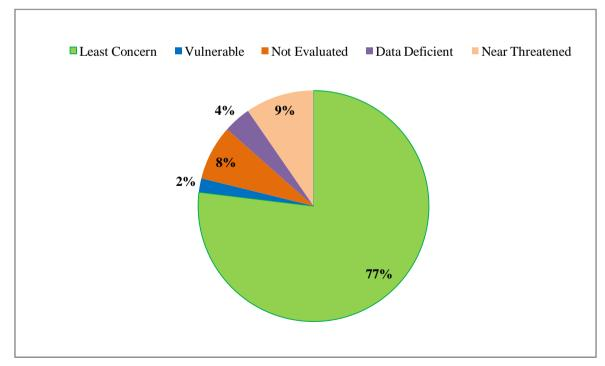


Figure 3. Percentage of species under different threat categories as per IUCN (2018).

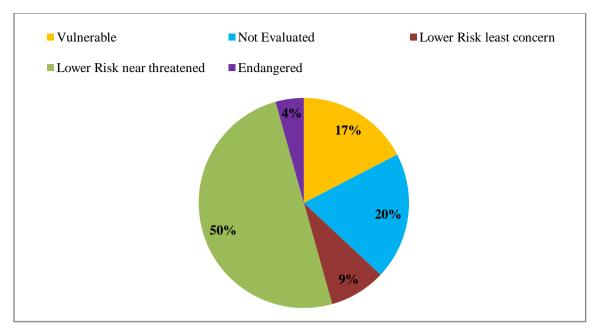


Figure 4. Number of species under different threat categories as per CAMP (1998)

#### CONCLUSION

From the above study it may be concluded that the Harsi Reservoir harbours rich fish diversity particularly of family Cyprinidae. It is therefore recommended that special enhancement programmes are required to initiate sustainable use of fisheries resources. Besides, during present study period it has been found that illegal fishing was widespread even during breeding season despite a ban by the state government. There should be rigorous implementation of the ban and heavy fines should be imposed on the defaulters to stop illegal fishing.

#### ACKNOWLEDGEMENT

The authors are highly grateful to the Head, School of Studies in Zoology for providing necessary facilities to make this sort of work possible. Besides the authors are also thankful to the fishermen who helped in collection of fishes from the reservoir.

#### REFERENCES

- CAMP, (1998). Assessment and management plan for freshwater fishes of India. Paper presented at the Workshop Report. S. Molur and S. Walker (eds.). Zoo Outreach Organization, Coimbatore/CBGS and NBFGR, Lucknow, India.1-158.
- Darwall, W., & Vie, J.C. (2005). Identifying important sites for conservation of freshwater biodiversity: extending the species-based approach. *Fisheries Management* and Ecology, 12(5), 287-293.
- Dubey, G., & Mehra, R. (1959). Fish and fisheries of Chambal River. Paper presented at the Proc. *All India Congress Zoology*, 647-665.

- Hora, S. (1938). On a collection of fish from the Bailadila Range, Bastar State, Central Province. *Records of the Indian Museum*, 40, 237-141.
- Hora, S. (1940). On a collection of fish from the head waters of the Mahanadi River. Raipur district, *Record of Indian Museum*, 42(2), 365-375.
- Hora, S.L., & Nair, K. (1941). Fishes of the Satpura range, Hoshangabad district, central Provinces. *Recent Indian Managment*, 43(3), 361-373.
- Jayaram, K. (1999). The freshwater fishes of the Indian region. 1-551.
- Jha, B., Rayamajhi, A., Dahanukar, N., Harrison, A., & Pinder, A.C. (2018). Tor putitora. *The IUCN Red List* of *Threatened Species*, 1-13.
- Laffaille, P., Acou, A., Guillouët, J., & Legault, A. (2005). Temporal changes in European eel, *Anguilla anguilla*, stocks in a small catchment after installation of fish passes. *Fisheries Management and Ecology*, *12*(2), 123-129.
- Malviya, R. (1961). A list of fishes from Jabalpur MP proceedings. *National Academy of Science India Section B*, *31*(3), 349-354.
- Osório, FHT., Silva, L.F.O., Piancini, L.D.S., Azevedo, ACB., Liebel, S., Yamamoto, F. Y., Neto, F. F. (2014). Water quality assessment of the Tubarao River through chemical analysis and biomarkers in the Neotropical fish Geophagus brasiliensis. *Environmental Science* and Pollution Research, 21(15), 9145-9160.
- Paunikar, S., Tiple, A., Jadhav, S., & Talmale, S. (2012). Studies on Ichthyofaunal Diversity of Gour River, Jabalpur, Madhya Pradesh, Central India. World Journal of Fish and Marine Sciences, 4(4), 356-359.

- Piper, R.G., McElwain, I.B., Orme, L.E., McCraren, J.P., Fowler, L. G., & Leonard, J. R. (1982). Fish hatchery management.Washington DC. 1-517.
- Rao, J.C.S., Raju, C.S., & Simhachalam, G. (2014). Biodiversity and Conservation Status of Fishes of River Sarada, Visakhapatnam District, Andhra Pradesh, India. *Research Journal of Animal*, *Veterinary and Fishery Sciences*, 2(2), 1-8.
- Reddy, B.S., & Parameshwar, K.S. (2015). Ichthyofaunal Diversity of Chandrasagar and Ramanpad Reservoirs in Mahabubnagar District, Telangana, India. *International Journal Fisheries and Aquatic Studies*, 3(2), 40-49.
- Sharma, H. (2007). Freshwater fish fauna of Madhya Pradesh (including Chhattisgarh), State Fauna Series, 15 (Part-1). *Zoological Surveyof India*, 147-244.

- Soni, D. (1960). Fish fauna of Bhopal Upper Lake. Proceedings of the Indian Science Congress.47(3), 477.
- Srivastava, A., Pandey, S. N., Choudhuri, G., & Mittal, B. (2008). Role of genetic variant A-204C of cholesterol 7α-hydroxylase (CYP7A1) in susceptibility to gallbladder cancer. *Molecular Genetics and Metabolism*, 94(1), 83-89.
- Srivastava, G. (1980). Fishes of Uttar Pradesh and Bihar. Varanasi, India, *Vishwavidyalaya Prakashan*.200-205.
- Swarup, H. (1953). Fish fauna of Sagar lake. Sagar University Journal, 1(2), 239-244.
- Talwar, P.K. (1991). Inland fishes of India and adjacent countries ,Vol. 2,CRC Press.1-1177.
- Vencatesan, J. (2007). Protecting wetlands. Current Science, 93(3), 288-290.